Keymob-Guidebook - Transversal skills of apprenticeships

Short overview about the contents of the guidebook (74 pages) to give a short impression. This overview – of course – cannot give details of the guidebook.



Intention of this guidebook for "Keymob"

- Guide for teachers of training-centres and company tutors on how to apply quality criteria for the development of transversal skills for the apprenticeships during their stay of transnational mobility.
- This guidebook will contain the recommendations, criteria and instruments for applying and preparing of the foreign stay as well as giving advice and information during the stay in a foreign country.
- Giving criteria for implementation and validation.

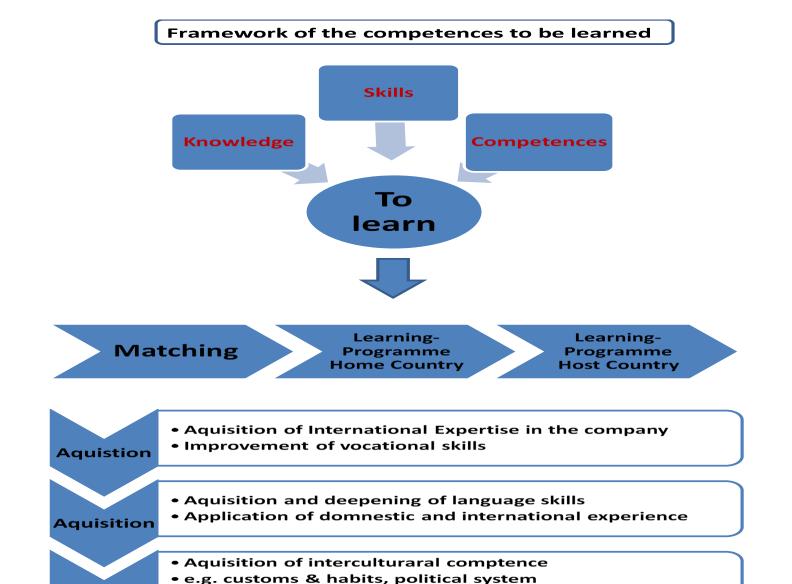
Index of the Guidebook (headlines)

- 1. Intention of the project.
- Introduction.
- 3. Co-operation and process prior to the placement.
- 4. Co-operation and processes during the placement, Collaboration between teachers and tutors.
- 5. Co-operation and process after the placement.
- 6. Validation processes.
- 7. Conclusion and challenges.
- 8. Appendices.

The following slides are showing some examples to be seen in the guide-book

- Framework of the competences (page 7).*
- Draft of a checklist (page 12).*
- Examples for learning-activities about soft-skills (page 30).*
- Core-requestions for communication to the trainees abroad (page 41).*
- Examples for a flow-diagram of the foreign-stay (page 45).*

*): in the guide-book.



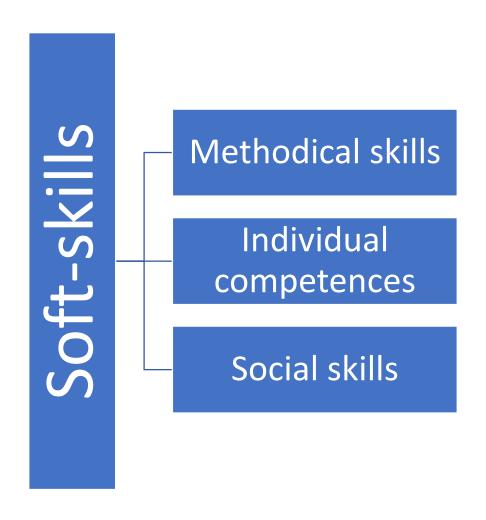
educational & VET system

Aquisition

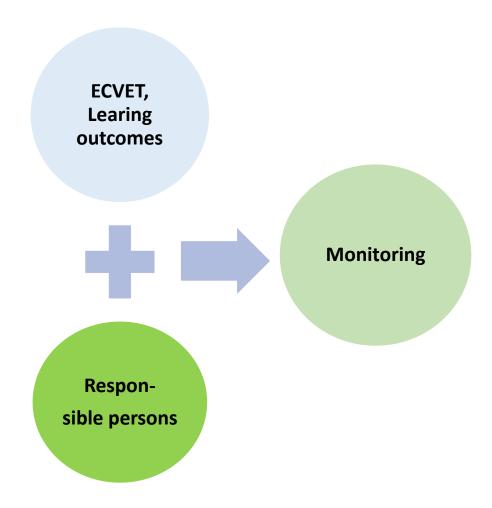
Draft for a checklist – could be designed for own needs.

Task	Responsible Person/Institution	Open	Done	Remarks
Looking for a partner abroad				
Fund application, if possible				
Advertisement for partizipants				
Selection of partizipants				
Contracts				
Preparation of partizipants				
Permittance Chamber				
Contact with authorities				
Insurance				
Accomodation				
Organising travelling				
Supervision during the stay				
abroad				
Intermediate report				
Organising returnment				
Validation of the stay				
Publishing results				
Final report				
Conclusion for further steps				

Examples for learing activities about soft-skills



Monitoring in two ways



How education should be carried out

Providing further education

School
Company
Trainer

Definded learning outcomes

Example for a flow-diagram of the foreign stay (I)

Week 1-2	Week 3-4	Week 5-6	Week 7-8	Week 9-10	Week 11-12
Reception	Warehouse	Production- line	Qualitiy- inspection	Shipping-department	Dept. For Complaints

Example for a flow-diagram of the foreign-stay (II)

Welcome to the company	Introduction to the company (Videoclip?)	Presentation of the work-placement Organisation	Allocation of responsible persons	Timetable about the stay in different departments	Validation during the stay	Validation at the end of stay
Head of company/head of dept./head of VET-training	Factory- tour/Times of work/rests /philoso- phy	Depart- ments to be visited	Master- Craftsman/ foreman/ colleagues	e.g. accounting / warehouse / production -line	Feed-back- meetings/ validation- talks	Feed-back/certificate/marks/farewell

Appendices

The appendices are giving examples about topics like

- Introduction letter
- Europass
- Speciman Contract
- Leraing program/curriculum (Germany/Baden-Wuertemberg)
- Example for an intrship of the Czech partner
- Glossary